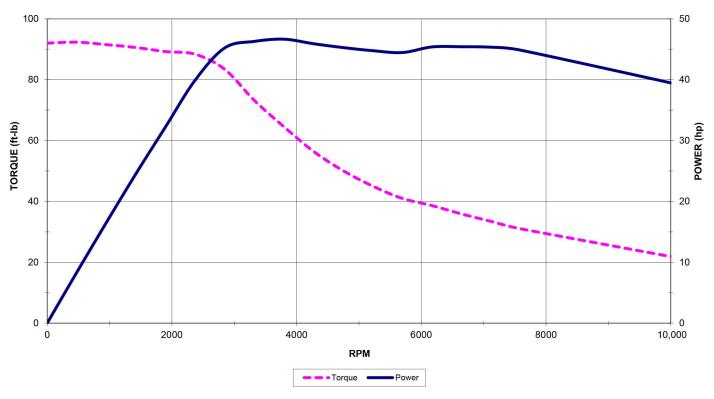


VF, UMC, VC Series, EC-400, GM-2

8100/10,000-rpm, Inline-Drive Spindle

40 Taper – 30 hp Standard: VF-1 to VF-12, EC-400, VC-400, GM-2, UMC-500/750/1000 (8100 rpm) Optional: VF-1 to VF-12, EC-400, VC-400, GM-2, UMC-500/750/1000 (10,000 rpm)



Note: This torque also applies to the 10K grease-packed spindle option.

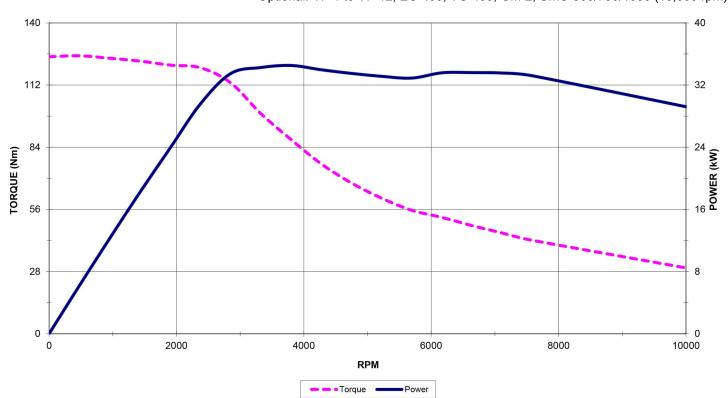
Values shown are 200% spindle load

1/29/2016



VF, UMC, VC Series, EC-400, GM-2 8100/10,000-rpm, Inline-Drive Spindle 40 Taper – 22.4 kW

Standard: VF-1 to VF-12, EC-400, VC-400, GM-2, UMC-500/750/1000 (8100 rpm) Optional: VF-1 to VF-12, EC-400, VC-400, GM-2, UMC-500/750/1000 (10,000 rpm)



Note: This torque also applies to the 10K grease-packed spindle option.

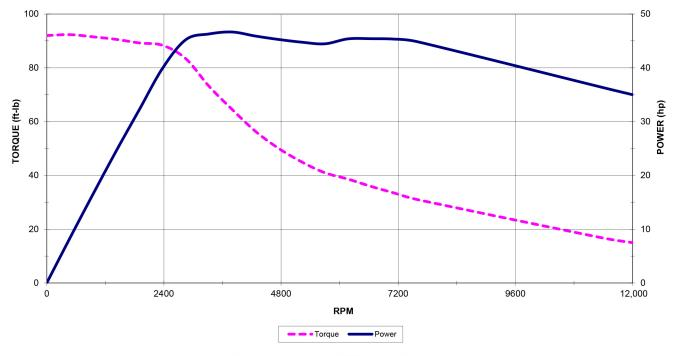
Values shown are 200% spindle load

1/29/2016



VF Series, VM Series, UMC Series, EC-400

12,000-rpm, Inline-Drive Spindle
40 Taper - 30 hp
Standard: VF-SS, VM, UMC-500SS/UMC-750SS/1000SS
Optional: EC-400,



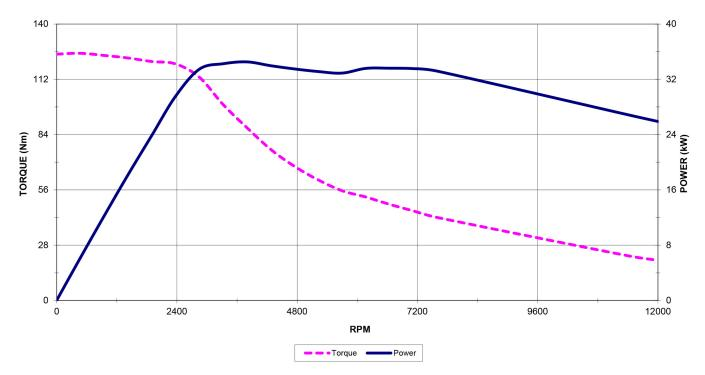
Values shown are 200% spindle Load

1/29/2016



VF Series, VM Series, UMC Series, EC-400 12,000-rpm, Inline-Drive Spindle 40 Taper - 22.4 kW Standard: FC-8S, VM, UMC-500SS/UMC-750SS/1000SS

Optional: EC-400,

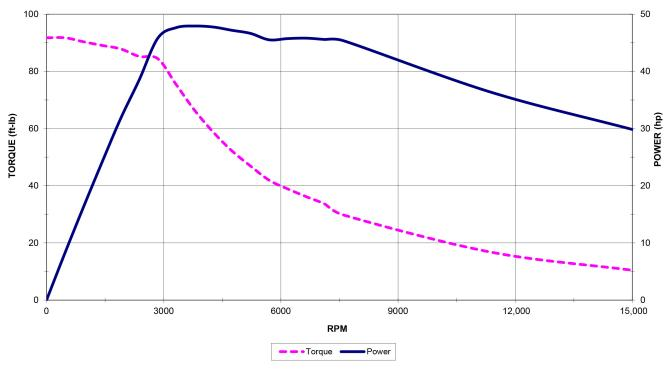


Values shown are 200% spindle Load

Page 2 1/29/2016



VM Series, UMC-Series 15,000-rpm, Inline-Drive Spindle 40/HSK Taper – 30 hp Standard: None Optional: VM Series, UMC-Series



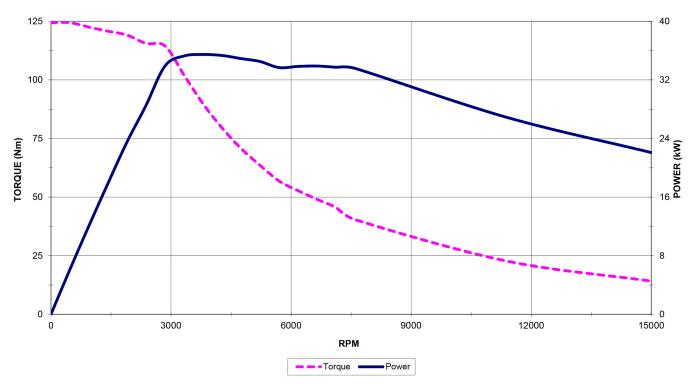
Values shown are 200% Spindle Load

1/29/2016



VM Series, UMC Series 15,000-rpm, Inline-Drive Spindle 40/HSK Taper – 22.4 kW

Standard: None Optional: VM Series, UMC Series



Values shown are 200% Spindle Load

1/29/2016 Page 3