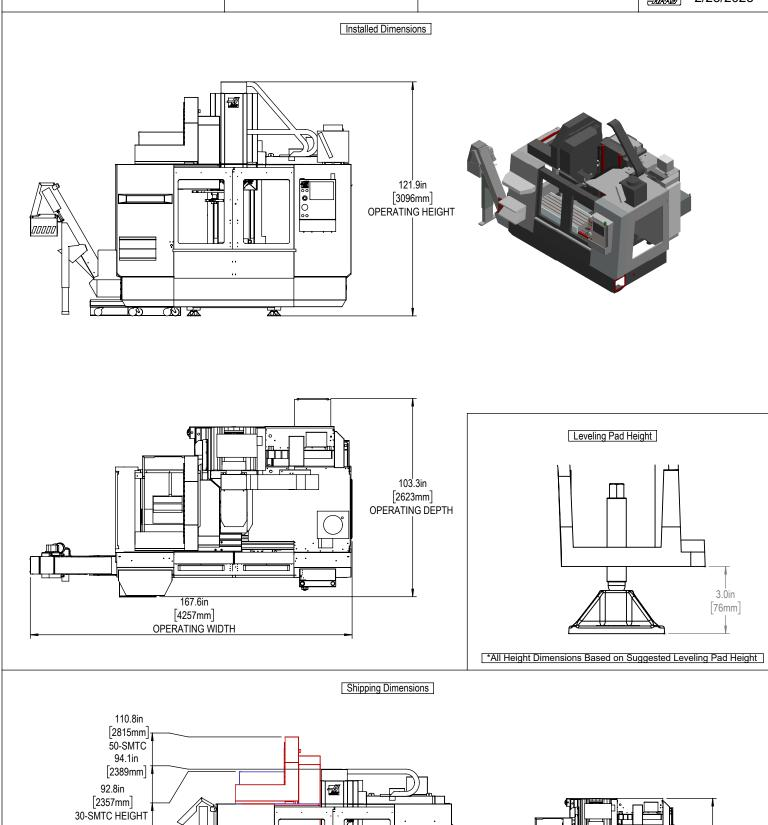

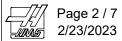


[1995mm] SHIPPING DEPTH



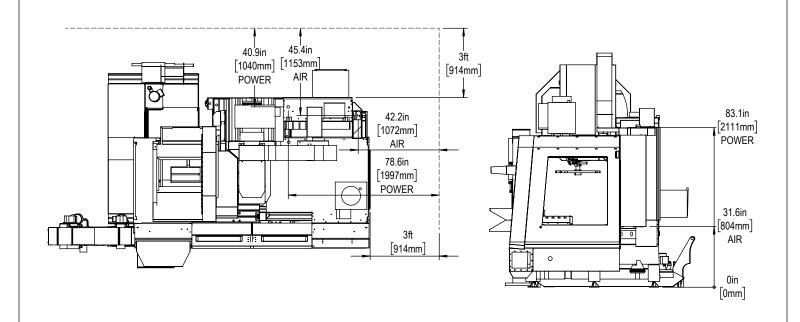


Note:



Anchor Hole Detail

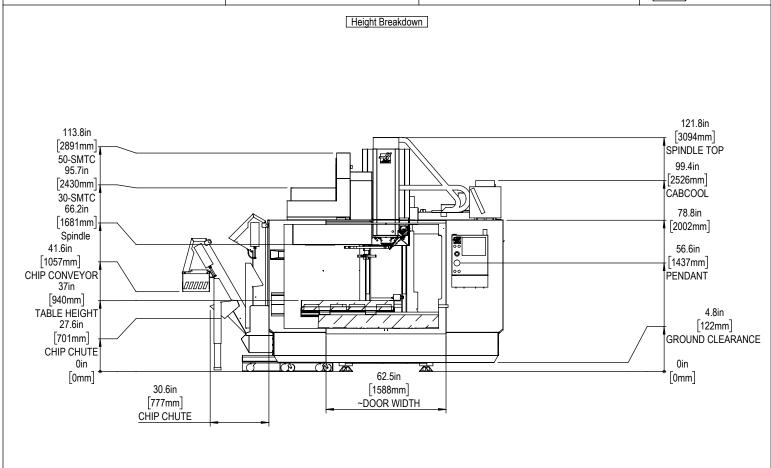


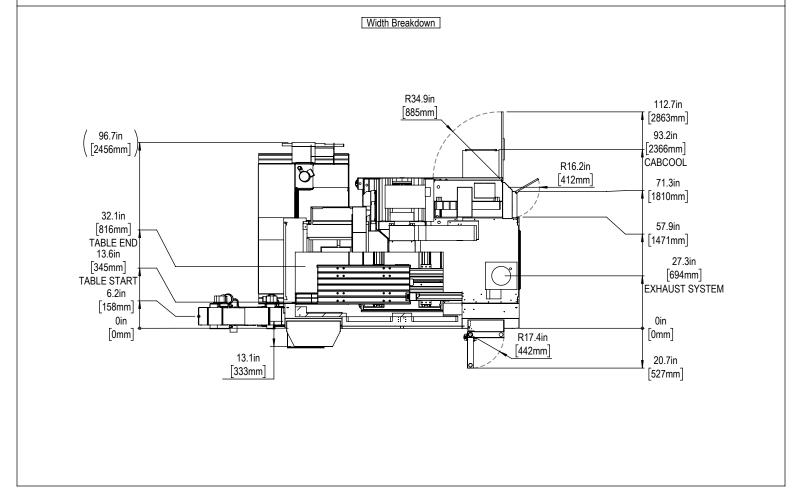


Maintain 3 feet [915mm] clearance to the nearest obstruction around all sides of machine perimeter for maintenance access

Anchor Pattern Machine must be placed on one continous concrete \emptyset 1.0in[25mm] **∓** 3.5in[90mm] slab. Slab shiould extend 12in [305mm] beyond anchor holes in all directions 0mm 3ft 914mm [914mm] 39.2in [995mm] 61.3in [1557mm] 0 70.3in [1786mm] 80.3in [2040mm] 102.3in [2598mm] 102.3in [2598mm] 72in [1829mm] 73.9in 1878mm 118.9in [3020mm] 120in [3048mm]

For precise locations and specifications please use template in Anchoring Kit found at Haascnc.com





[0mm]

3.28in [83mm]

[0mm]

