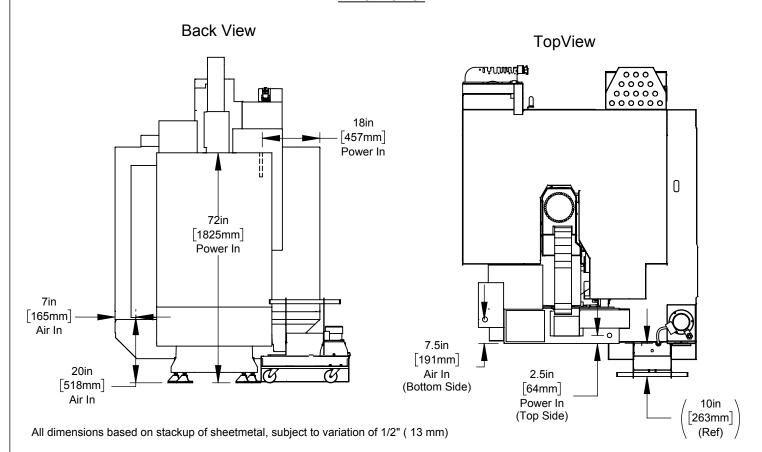
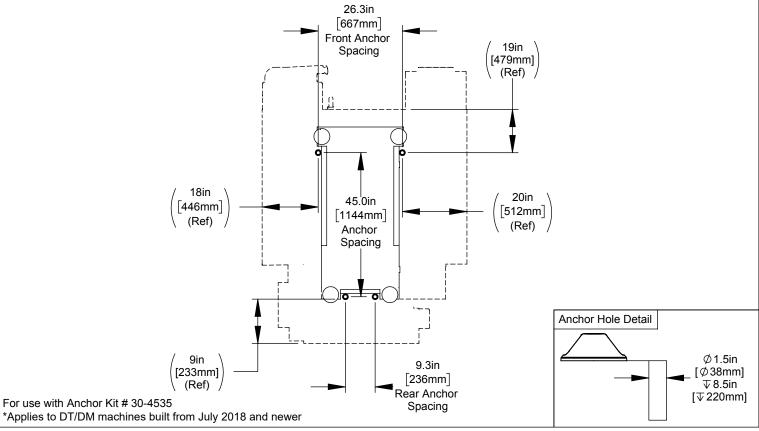
Revision 1 Page 2 of 5 2018 Dec 1

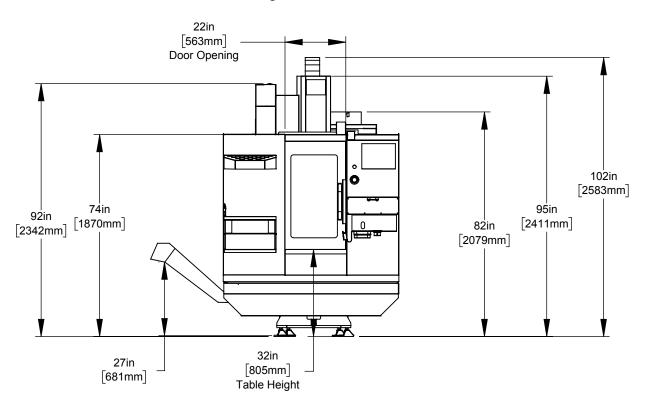
Air & Power



Anchor Pattern



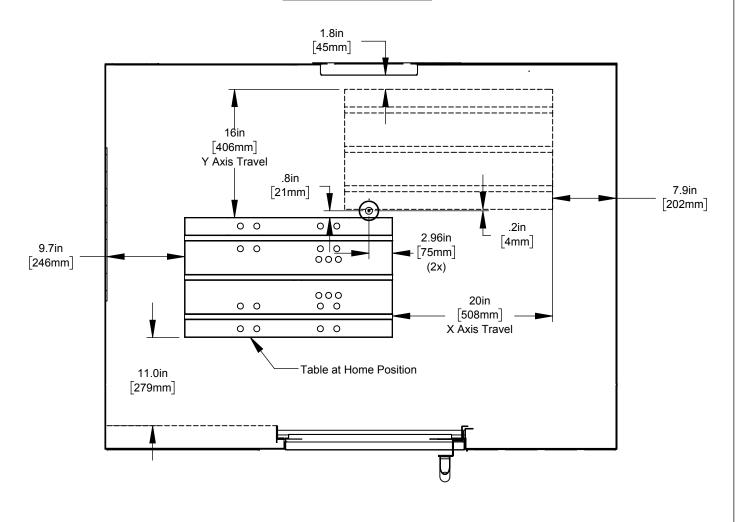
Height Breakdown**



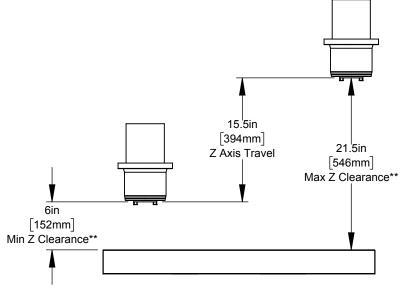
All dimensions based on stackup of sheetmetal, subject to variation of 1/2" (13 mm) **Add 4" (101.6mm) for EC4 (Extended Clearance Option)

Width Breakdown 68in [1729mm] 27in 10in [698mm] [263mm] 5in [127mm] 86in 97in [2192mm] [2454mm] 13in 27in [334mm] [686mm] 73in [1861mm] 100in [2539mm] All dimensions based on stackup of sheetmetal, subject to variation of 1/2" (13 mm)

X&Y-Axis Clearance



Z-Axis Clearance**



**Add 4" (101.6mm) for EC4 (Extended Clearance Option)

