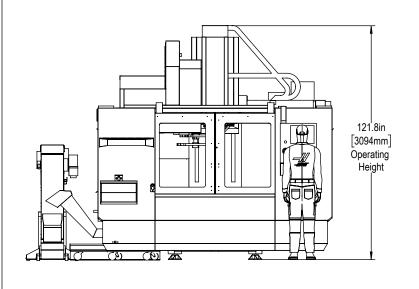

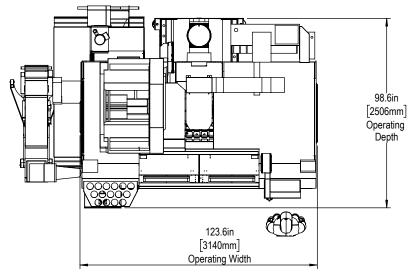
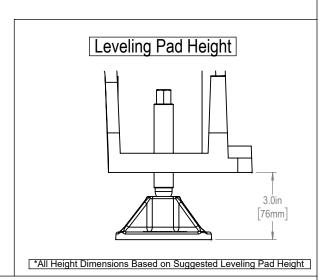


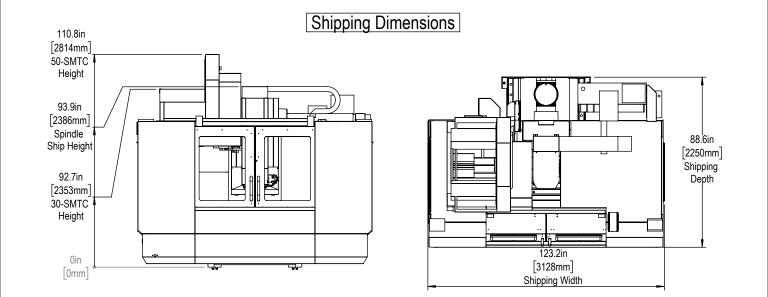
Installed Dimensions








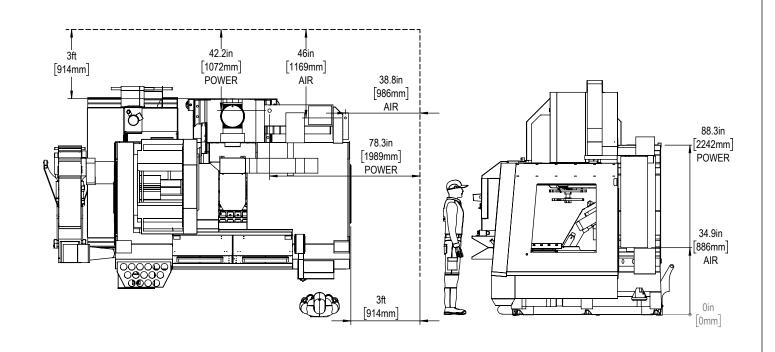




Note:







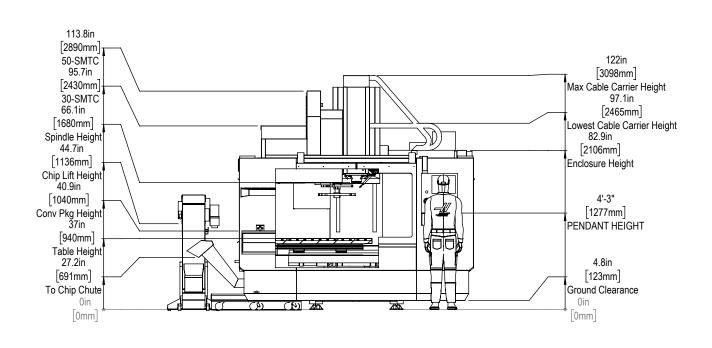
Maintain 3 feet [915mm] clearance to the nearest obstruction around all sides of machine perimeter for maintenance access

Anchor Pattern Machine must be placed on one continous concrete slab. Slab shiould extend 12in [305mm] beyond anchor holes in all directions 0mm 3ft [914mm] 39.1in 3ft [993mm] [914mm] 60.9in [1547mm] 74.9in [1901mm] 84.9in [2157mm] 110.6in [2809mm] [1847mm] 74.6in [1895mm] 118.8in 3018mm 120.7in [3065mm] For precise locations and specifications please use template in Anchoring Kit found at Haascnc.com

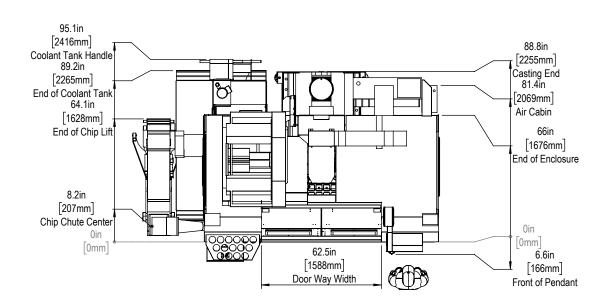
 $ot\!\!/ 0.625 in$ $\sqrt{2.00}$ in-2.25in

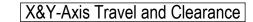
Anchor Hole Detail

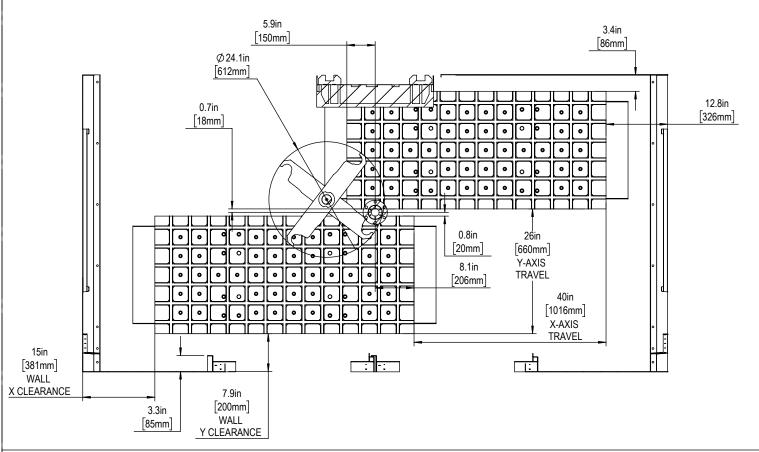
Height Breakdown



Width Breakdown







Z-Axis Travel and Clearance

