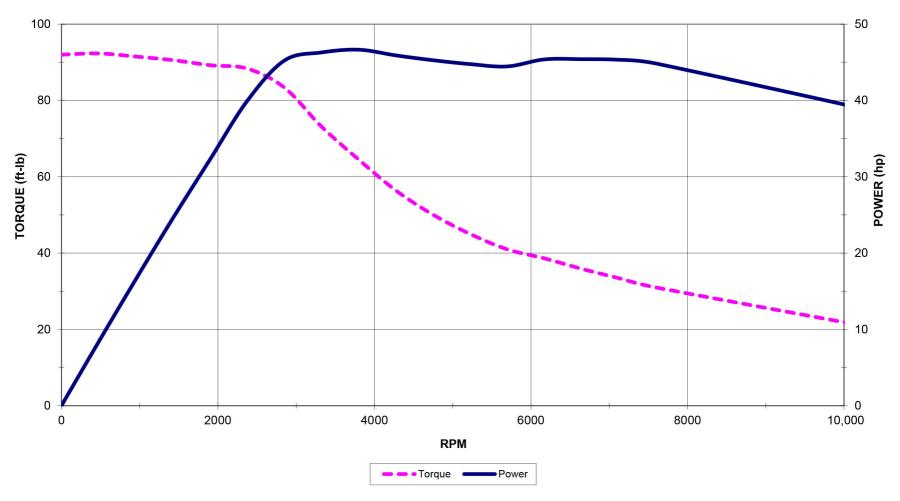


VF, UMC, VC Series, EC-400, GM-2 8100/10,000-rpm, Inline-Drive Spindle

40 Taper – 30 hp Standard: VF-1 to VF-12, EC-400, VC-400, GM-2, UMC-500/750/1000 (8100 rpm) Optional: VF-1 to VF-12, EC-400, VC-400, GM-2, UMC-500/750/1000 (10,000 rpm)



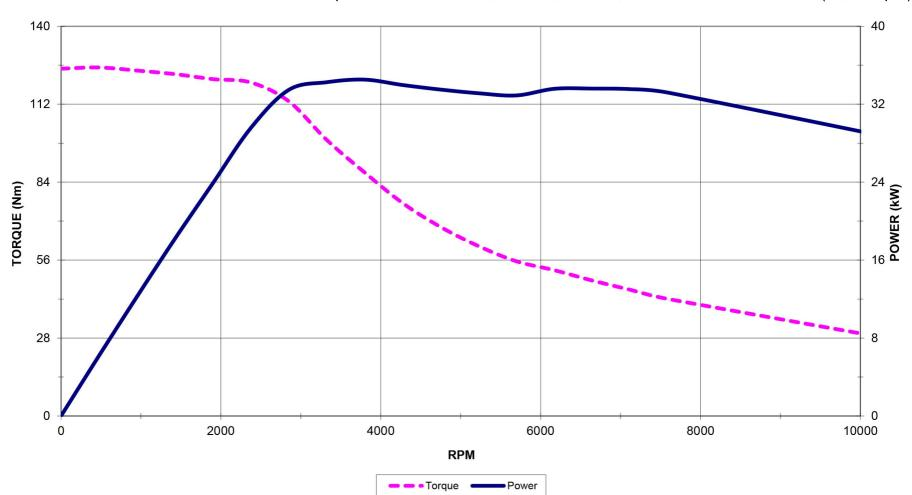
Values shown are 200% spindle load

1/29/2016



VF, UMC, VC Series, EC-400, GM-2 8100/10,000-rpm, Inline-Drive Spindle 40 Taper - 22.4 kW

Standard: VF-1 to VF-12, EC-400, VC-400, GM-2, UMC-500/750/1000 (8100 rpm) Optional: VF-1 to VF-12, EC-400, VC-400, GM-2, UMC-500/750/1000 (10,000 rpm)



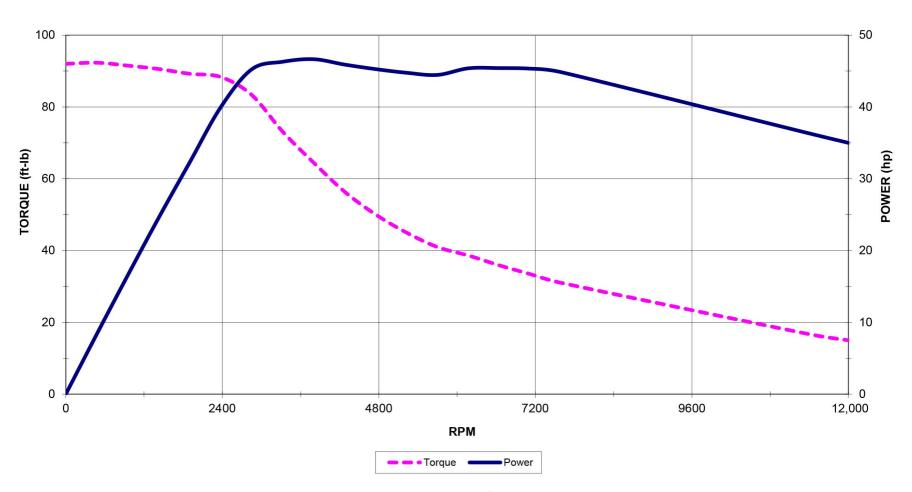


VF, VM, UMC, VC Series, EC-400

12,000-rpm, Inline-Drive Spindle

40 Taper - 30 hp Standard: VF-SS, VM, UMC-SS Series, VC-400SS

Optional: VF Series, EC-400, VC-400



Values shown are 200% spindle Load

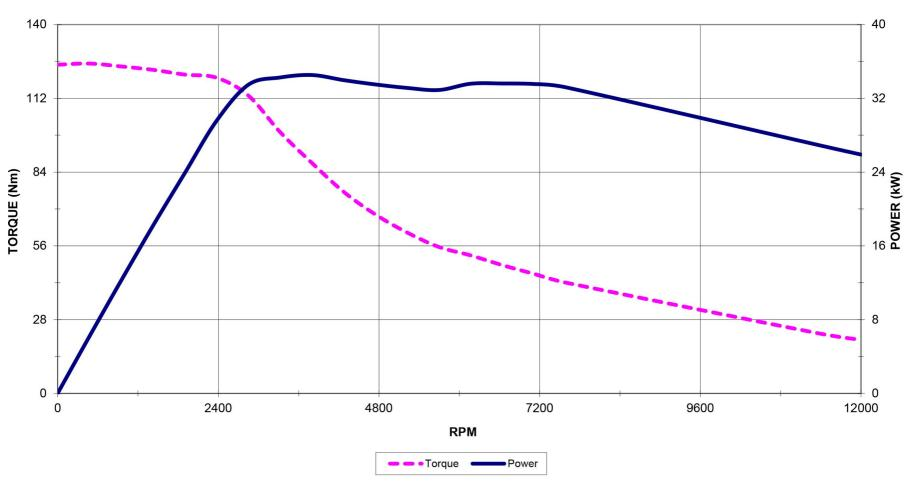
1/29/2016



VF, VM, UMC Series, EC-400, VC-400 12,000-rpm, Inline-Drive Spindle

40 Taper - 22.4 kW Standard: VF-SS, VM, UMC-SS Series, VC-400SS

Optional: VF Series, EC-400, VC-400SS



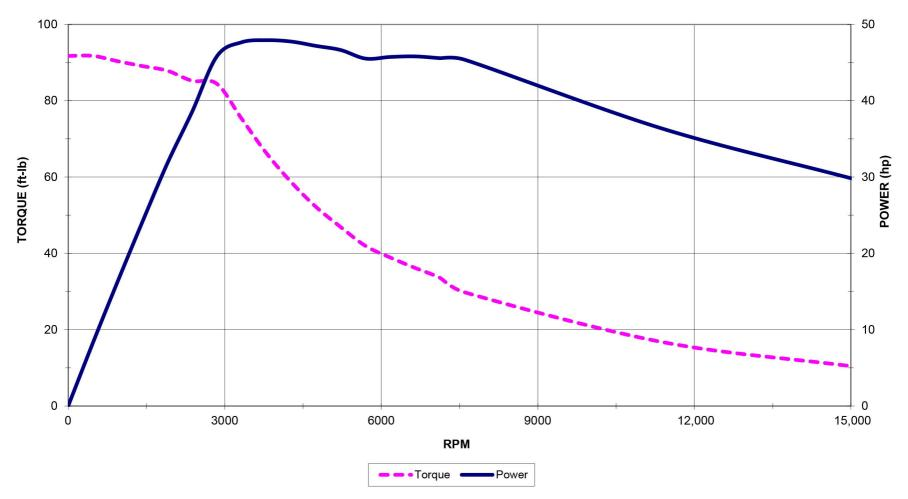


VF/VM, UMC Series, EC-400, VC-400, GM-2

15,000-rpm, Inline-Drive Spindle

40 Taper - 30 hp Standard: None

Optional: VM, VF-1 to VF-12, UMC Series, EC-400, GM-2, VC-400



Values shown are 200% Spindle Load

1/29/2016



VF/VM, UMC Series, EC-400, VC-400, GM-2

15,000-rpm, Inline-Drive Spindle 40 Taper – 22.4 kW

Standard: None

Optional: VM, VF-1 to VF-12, UMC Series, EC-400, GM-2, VC-400

